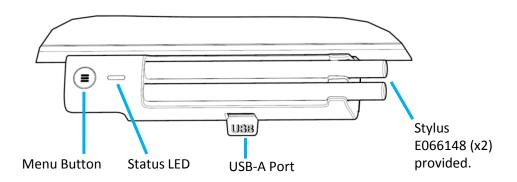
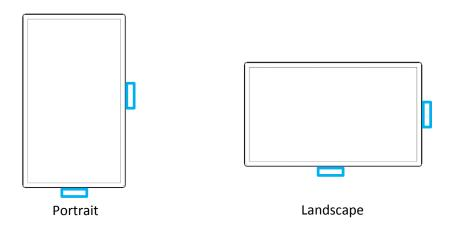


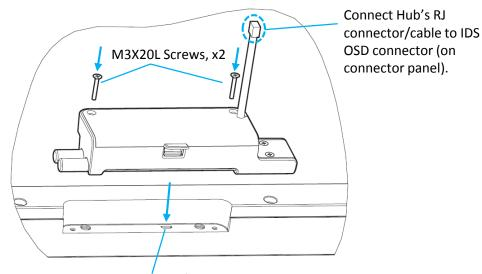
QUICK INSTALLATION GUIDE – COLLABORATION TRAY



The Collaboration Hub is designed to be installed in below locations on IDS:



QUICK INSTALLATION GUIDE FOR IDS 3202L, 4202L, 4602L, and 5502L



Remove the IDS accessory cover. Carefully align the micro-USB connectors. Secure the Collaboration Hub with (2) M3X20L screws.

QIG600039 Rev. C Page 1